The Croatian R&I context and the contribution of RTOs



Dr. sc. Tome Antičić Institut Ruđer Bošković Zagreb, march 2015.

Global Competitiveness Index 2012-2013 Rankings

Table 3: The Global Competitiveness Index 2012-2013 rankings and 2011-2012 comparisons

	GCI 2012-2013			GCI 2012-2013					
Country/Economy	Rank/144		Rank among GCI 2011-2012	GCI 2011-2012 rank	Country/Economy	Rank/144	Score (1–7)	Rank among GCI 2011–2012	GCI 2011–2012 rank
		47	sample				4	sample	
Switzerland	1	5.72	1	1	Ukraine	73	4.14	73	82
Singapore Inland	2	5.67 5.55	2	2	Uruguay Vietnam	74 75	4.13	74 75	63 65
nnano Sweden	4	5.53	4	3	Seychelles	76	4.11	n/a	n/a
weden letherlands	5	5.50	5	7	Georgia	77	4.10	76	88
Sermany	6	5.48	6	6	Romania	78	4.07	77	77
Inited States	7	5.47	7	5	Botswana	79	4.06	78	80
Inited Kingdom	8	5.45	8	10	Macedonia, FYR	80	4.04	79	79
long Kong SAR	9	5.41	q	11	Croatia	81	4.04	80	76
apan	10	5.40	10	9	Armenia	82	4.02	81	92
Datar	11	5.38	11	1/	Guatemala	83	4.01	82	84
Denmark	12	5.29	12	8	Trinidad and Tobago	84	4.01	83	81
awan. China	13	5.28	13	13	Cambodia	85	4.01	84	97
anada	14	5.27	14	12	Ecuador	86	3.94	85	101
lonway	15	5.27	15	16	Moldova	87	3.94	86	93
ustria	16	5.22	16	19	Bosnia and Herzegovina	88	3.93	87	100
lelgium	17	5.21	17	15	Albania	89	3.91	88	78
audi Arabia	18	5.19	18	17	Honduras	90	3.88	89	86
orea, Rep.	19	5.12	19	24	Lebanon	91	3.88	90	89
ustralia	20	5.12	20	20	Namibia	92	3.88	91	83
ance	21	5.11	21	18	Mongolia	93	3.87	92	96
uxembourg	22	5.09	22	23	Argentina	94	3.87	93	85
lew Zealand	23	5.09	23	25	Serbia	95	3.87	94	95
nited Arab Emirates	24	5.07	24	27	Greece	96	3.86	95	90
falaysia	25	5.06	25	21	Jamaica	97	3.84	96	107
rael	26	5.02	26	22	Gambia, The	98	3.83	97	99
eland	27	4.91	27	29	Gabon	99	3.82	n/a	n/a
runei Darussalam	28	4.87	28	28	Tajikistan	100	3.80	98	105
hina	29	4.83	29	26	El Salvador	101	3.80	99	91
eland	30	4.74	30	30	Zambia	102	3.80	100	113
uerto Rico	31	4.67	31	35	Ghana	103	3.79	101	114
man	32	4.65	32	32	Bolivia	104	3.78	102	103
hìle	33	4.65	33	31	Dominican Republic	105	3.77	103	110
stonia	34	4.64	34	33	Kenya	106	3.75	104	102
ahrain	35	4.63	35	37	Egypt	107	3.73	105	94
pain	36	4.60	36	36	Nicaragua	108	3.73	106	115
uwait	37	4.56	37	34	Guyana	109	3.73	107	109
hailand	38	4.52	38	39	Algeria	110	3.72	108	87
zech Republic	39	4.51	39	38	Liberia	111	3.71	n/a	n/a
anama	40	4.49	40	49	Cameroon	112	3.69	109	116
oland	41	4.46	41	41	Libya	113	3.68	n/a	n/a
aly	42	4.46	42	43	Suriname	114	3.68	110	112
urkey	43	4.45	43	59	Nigeria	115	3.67	111	127
arbados	44	4.42	44	42	Paraguay	116	3.67	112	122
ithuania	45	4.41	45	44	Senegal	117	3.66	113	111
zerbaijan	46	4.41	46	55	Bangladesh	118	3.65	114	108
lalta	47	4.41	47	51	Benin	119	3.61	115	104
razil	48	4.40	48	53	Tarzaria	120	3.60	116	120
ortugal	49	4.40	49	45	Ethiopia	121	3.55	117	106
idonesia	50	4.40	50	46	Cape Verde	122	3.55	118	119
azakhstan	51	4.38	51	72	Uganda	123	3.53	119	121
outh Africa	52	4.37	52	50	Pakistan	124	3.52	120	118
lexico	53	4.36	53	58	Nepal	125	3.49	121	125
lauritius	54	4.35	54	54	Veneruela	126	3.46	122	124
atvia	55	4.35	55	64	Kyrgyz Republic	127	3.44	123	126
lovenia	56	4.34	56	57	Maii	128	3.43	124	128
osta Rica	57	4.34	57	61	Malawi	129	3.38	125	117
/prus	58	4.32	58	47	Madagascar	130	3.38	126	130
da	59	4.32	59	56	Côte d'Ivoire	131	3.36	127	129
ingary	60	4.30	60	48	Zimbabwe	132	3.34	128	132
ru ru	61	4.28	61	67	Burkina Faso	133	3.34	129	136
ulgaria	62	4.27	62	74	Mauritania	134	3.32	130	137
wanda	63	4.24	63	70	Swaziland	135	3.28	131	134
ordan	64	4.23	64	71	Timor-Leste	136	3.27	132	131
hilippines	65	4.23	65	75	Lesotho	137	3.19	133	135
an, Islamic Rep.	66	4.23	66	62	Mozambique	138	3.17	134	133
ussian Federation	67	4.22	67	66	Chad	139	3.05	135	142
ri Lanka	68	4.19	68	52	Yemen	140	2.97	136	138
olombia	69	4.19	69	68	Guinea	141	2.97	n/a	n/a
forocco	70	4.15	70	73	Haiti	142	2.90	137	141
lovak Republic	71	4.15	71	69	Sierra Leone	142	2.90	n/a	141 n/a
Montenegro	72	4.14	72	60	Sierra Leone Burundi	144	2.78	138	140

Romania	78
Botswana	79
Macedonia, FYR	80
Croatia	81
Armenia	82
Guatemala	83
Trinidad and Tobago	84
Cambodia	85
Ecuador	86

STRUCTURAL FUNDS: OPERATIONAL PROGRAMME UNDER THE 'INVESTMENT FOR GROWTH AND JOBS' 2014-2020

OP approved by EC in December 2014, Smart Specialisation about to be submitted

About 650 million Euros for improving the industry through research and innovations

210 million Euros to increase capacity for reserach, development and innovation)

about 110 million Euros already allocated in OP (RBI, children's hospital)

50 million Euros for Centres of excellence

4 already decided, 2 more this year

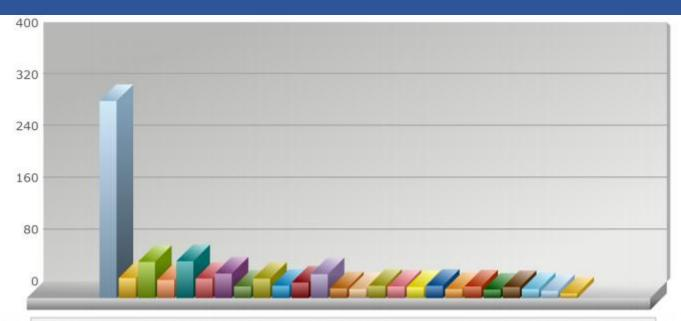
110 million Euros for centres of competence

calls in a few weeks

200 million Euros for specific projects of cooperation between industry and scientific asnd technical institutions

Expect call by end of year

25 research institutes in Croatia



- Institut Ruđer Bošković
- Institut za medicinska istraživanje i medicinu rada
- Hrvatski geološki institut
- Hrvatski šumarski institut, Jastrebarsko
- Hrvatski institut za povijest, Zagreb
- Ekonomski institut, Zagreb
- Institut za poljoprivredu i turizam, Poreč
- Institut za etnologiju i folkloristiku
- Institut za razvoj i međunarodne odnose, Zagreb
- Institut za migracije i narodnosti, Zagreb
- Institut za filozofiju
- Staroslavenski institut

- Hrvatski veterinarski institut, Zagreb
- Poljoprivredni institut Osijek
- Institut društvenih znanosti Ivo Pilar
- Institut za oceanografiju i ribarstvo
- Institut za fiziku
- Institut za hrvatski jezik i jezikoslovlje
- Institut za jadranske kulture i melioraciju krša, Split
- Institut za društvena istraživanja , Zagreb
- Institut za povijest umjetnosti
- Institut za antropologiju
- Institut za arheologiju
- Institut za turizam, Zagreb
- Institut za javne financije

RBI and Brodarski Institut – EARTO members











































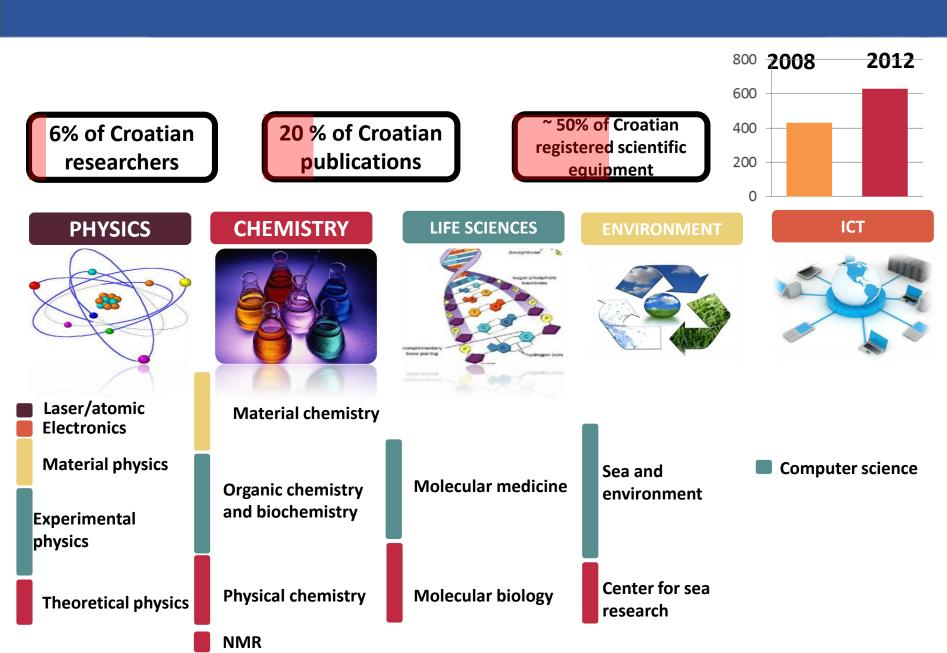




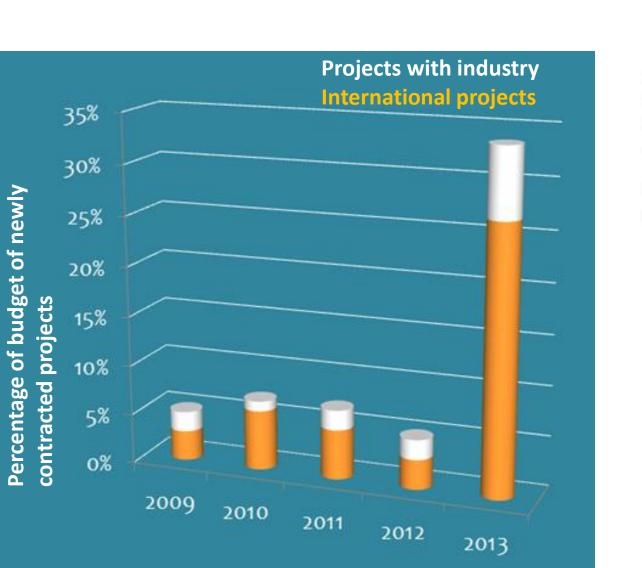




RBI overview



PROJECTS – leading Croatian institution in many categories



33 FP7 9 Horizon 2020

20 IAEA 5 INTERREG/IPA 2 NATO

Part of 5 Structural funds project proposals

In 2015 already a record amount of projects contracted through Horizon 2020

more than 6 millionEuros



InnoMol (2013 – 2017): 4.8 MEUR



Upgrade of Research Equipment



1.4 MEUR

Upgrade of Human Resources



Partners

Bioimaging (10)

Genomics (7)

Transgenics (2)

Molecular
Interactions (5)

1.0 MEUR

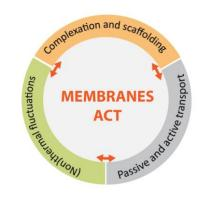
Twinning (Interdisciplinary)



1.0 MEUR

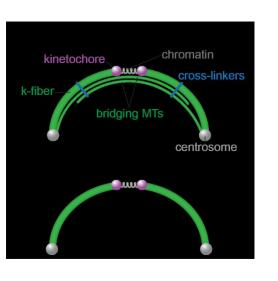
InnoMol: Enhancement of the Innovation Potential in SEE through New Molecular Solutions in Research and Development

ERC grants at RBI – 2 out 4 in Croatia, both within past year





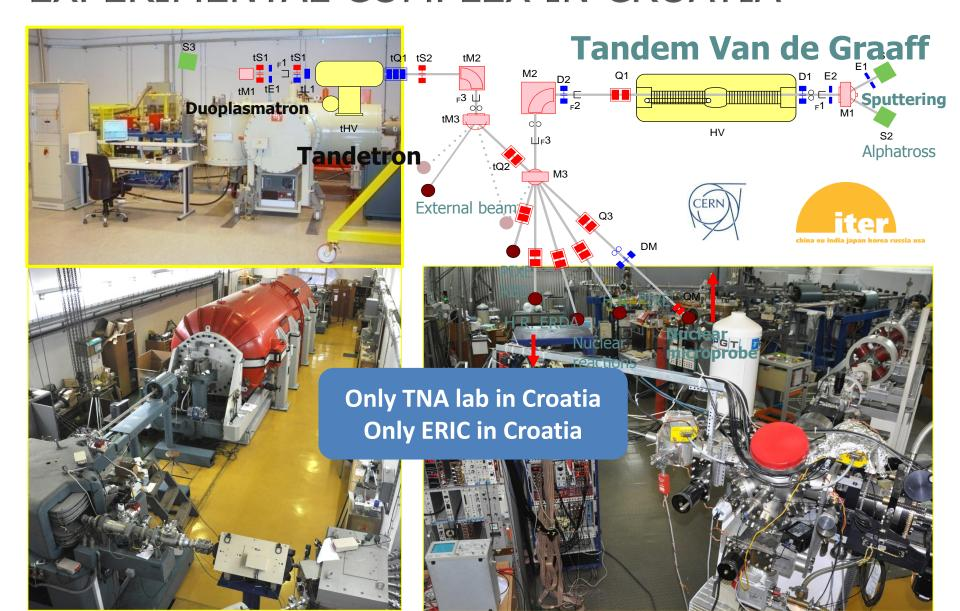
MEMBRANES ACT/Ana Suncana Smith: Biological Membranes in Action: A Unified Approach to Complexation, Scaffolding and Active Transport





NewSpindleForce/Iva Tolic: A new class of microtubules in the spindle exerting forces on kinetochores


LOCAL ACCELERATOR COMPLEX – LARGEST EXPERIMENTAL COMPLEX IN CROATIA




Center of excellence for advanced materials and sensors

synthesis of advanced materials and structures, particularly those that can be applied in other domains of basic and applied science

- a) photonics and quantum optics,
- b) graphene and related 2D structures
- c) new functional materials
- d) ion beam physics and technology.








Expect about 5 to 8 million Euros



OPEN SCIENTIFIC INFRASTRUCTURAL PLATFORM FOR INNOVATIVE APPLICATIONS IN THE ECONOMY AND SOCIETY(O-ZIP)


BIOMEDICINE

ENVIRONMENT AND SEA



ADVANCED MATERIALS

ICT



capital equipment



SCI Infrastructure

A 55 million Euro Structural Funds project to create the basis for an innovation based economy in Croatia, by focusing on RBI's most propulsive areas



Delays due to start of funding from World Bank /STP-II for the feasibilty project

IRB's INTERSECTOR CENTER FOR ADVANCED (KET) TECHNOLOGIES

'Cross sector' center – multidisciplinary horizontal platform for development of a KET technologies – a 10 million Euro project concept



Bio/Chem



ICT



Advanced materials

clusters of competitiveness and excellence

















Horizon 2020 – Widespread in Croatia

No approved Teaming projects (even though several excellent proposals)...

One ERA Chair in the pilot call in 2013
One Horizon 2020 ERA Chair (RBI)

Expect numerous twinning proposals

