

S3 Peer review in Vaasa

Inger Midtkandal

Vaasa, 13-14th of March, 2013





Peer Review workshops

Design and implementing a RIS3 is a continuous process:

- Need to adapt and update the strategy
- Transnational learning learning from each other and together
- Critical friends and critical buddies
- Peer-review workshops:
 - 1° Workshop in Seville (Jan 2012)
 - 2° Workshop in Seville (May 2012)
 - 3° Workshop in Ponta Delgada (June 2012)
 - 4° Workshop in Pisa (Sept 2012)
 - 5° Workshop in Strasbourg (Dec 2012)
 - 6° Workshop in Palma de Mallorca (Feb 2013)
 - 7° Workshop in Brno (March 2013)
 - 8° Workshop in Vaasa (May 2013)
 - 9° Workshop in Budapest (June 2013)
 - 10° Workshop in Faro (July 2013)
 - 11° Workshop in Crete (Sept2013)
 - 12° Workshop in Potsdam (Nov2013)



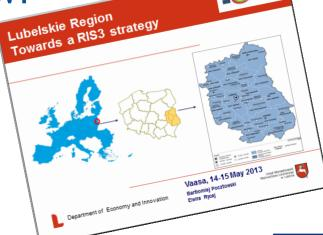


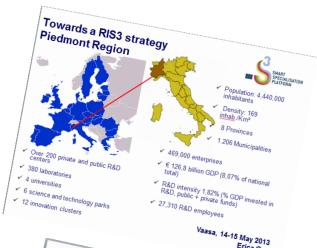
4 regions being peer reviewed in Vaasa

Today:



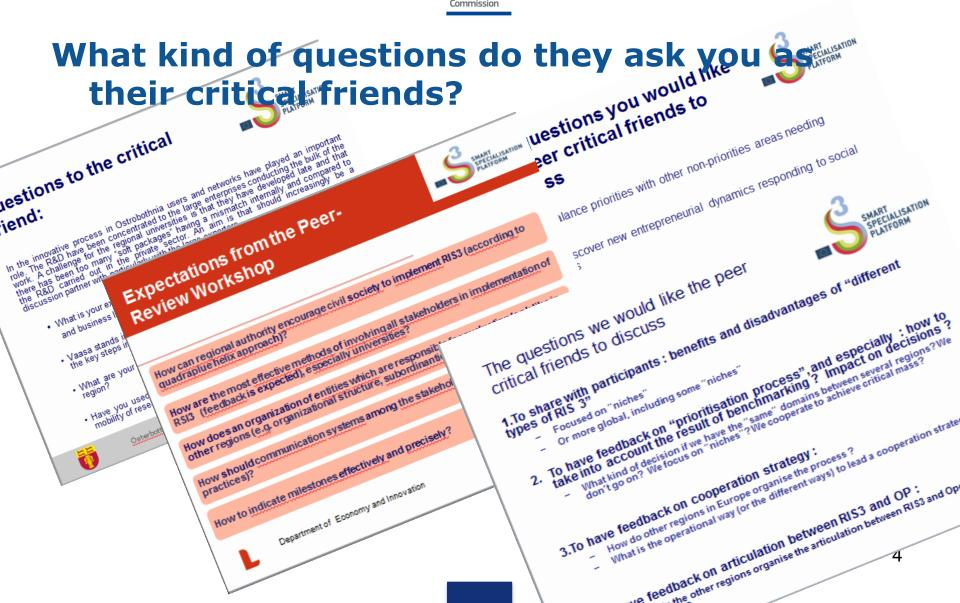
Tomorrow:













What happens in the peer review session?

Presentation

Questions to the region

Discussions at 3-5 tables

15 min	Table discussion - Round 1 - What are the actual problems or issues (in the region)? Begin with 2-3 minutes, where every participant writes down own notes for the discussion Write your key words on the yellow paper card
15 min	Table discussion – Round 2 – Policy suggestions for how this/these issue(s) can be addressed Begin with 2-3 minutes, where every participant writes down own notes for the discussion Write your key words on the green paper card
15 min	Table discussions – Round 3 – What are the relevant lessons to take home for the different regions present? Begin with 2-3 minutes, where every participant writes down own notes for the discussion Write your key words on the blue paper card

Identification of results from the discussions Reflections from the region under review



Table discussion – Round 1 – What are the actual problems or issues (in the region)? What is the actual question behind the question? Collective and individual thoughts.
Write your key words on the yellow paper card
Table discussion – Round 2 – Policy suggestions for how this/these issue(s) can be addressed
Begin with 2-3 minutes, where every participant writes down own notes for the discussion Write your key words on the green paper card
Table discussions – Round 3 – What are the relevant lessons to take home for the different regions present?
Begin with 2-3 minutes, where every participant writes down own notes for the discussion Write your key words on the blue paper card

Main objectives – expected outcome:

- 1. Policy suggestions for the regions, supported by the identification of the actual problems or issues
- 2. Collection of jointly learnt lessons



Environment enabling mutual learning

As a result of literature review*, we have found a list of 15 possible factors facilitating environment supporting mutual learning.

These factors generally fall into the following categories:

- Value sharing;
- Level of commitment;
- Mutual trust;
- Credibility;
- Other factors.

*Some key references: (Huggins, 2009; Pagani, 2002).







Facilitate transnational learning

- ✓ Learning together and from each other
- ✓ Overcome challenges together
- ✓ Build shared cognitive frameworks common understanding
- ✓ No observers all share valuable piece of knowledge or experience



Why our design of peer review? II

Stimulate the emergence of critical friendships

- ✓ Participants switch roles (peer-reviewed and critical friend in the same workshop)
- ✓ Identify shared objectives possibilities for collaboration
- ✓ Improved basis for learning, development and implementation
- ✓ Integrating expertise/knowledge from a variety of sources: peers, invited experts, European Commission services _____



Have nice discussions!



http://s3platform.jrc.ec.europa.eu

JRC-IPTS-S3PLATFORM@ec.europa.eu

JRC-IPTS-S3EVENTS@ec.europa.eu